
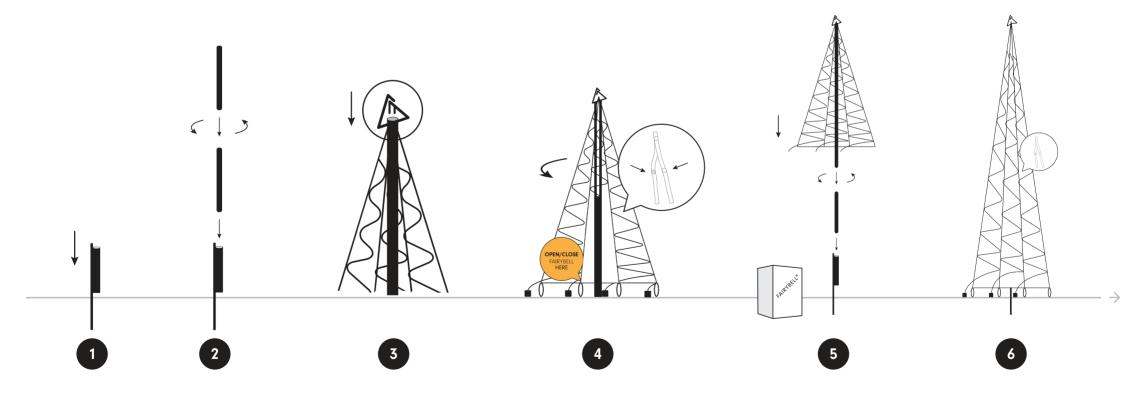


## **Outdoor Christmas LED Tree**

Assembly instructions - Opbouw instructies - Aufbauanleitung - Instructions de construction





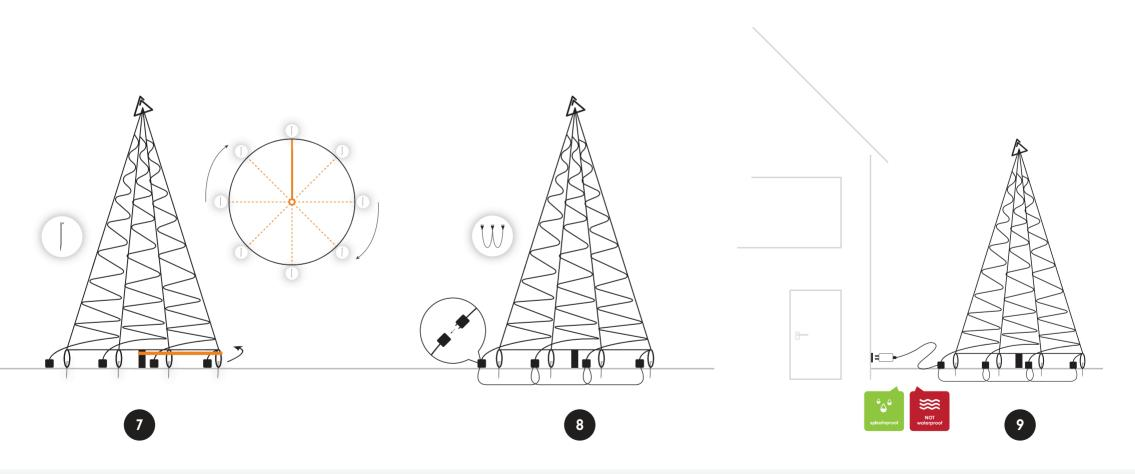
www.fairybell.eu www.fairybell.us service@fairybell.nl





## **Outdoor Christmas LED Tree**

Assembly instructions - Opbouw instructies - Aufbauanleitung - Instructions de construction





## IMPORTANT

EN Lower the tree at wind force 6 or higher
Ru Fairybell<sup>®</sup> laten zakken bij winskracht 6 of hoger
Nehmen Sie den Baum bei Windstärke 6 oder höher ab

Smontate (nonmontate) l'Outdoor Christmas tree con vento forza 6 o superiore

## SPARE PARTS / ONDERDELEN / ERSATZTEILE / RICAMBI

You can easily replace all parts yourself. Visit our website for original spare parts Alle onderdelen zijn zelf eenvoudig te vervangen. Bezoek onze website voor onderdelen Sie können problemlos alle Teile selber austauschen. Alle Original-Ersatzteile finden Sie auf unsere Website. Tutti i ricambi sono facilmente sostituibili. Visitate il nostro sito internet per i ricambi originali.



For more information:

www.fairybell.eu/help www.fairybell.us/help